

Planar Magnetics For Texas Instruments UCC3580



This planar transformer and planar inductor pair is designed specifically for the Texas Instruments UCC3580 family of PWM controllers.

The B0392-A transformer is engineered for use in single switch, forward topologies operating at 300 kHz. It is ideal for use in high-current telecom power supply applications that require high efficiency in a low-profile package.

The main winding of the B0430-A inductor serves as an output choke, while the auxiliary winding controls input current to the PWM.

Request free evaluation samples by contacting Coilcraft or visiting **www.coilcraft.com**.

Transformer

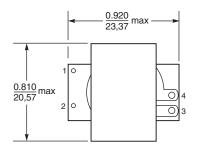
Part number ¹	Output power (W)	Output voltage (V)	Output current (A rms)	Primary inductance ² min (μΗ)	Leakage inductance ³ max (µH)	DCR max (mOhms)	Pri/sec isolation (Vdc)
B0392-AL_	100	3.3	30.0	65.0	0.22	Primary: 13.5 Secondary: 0.4	1500

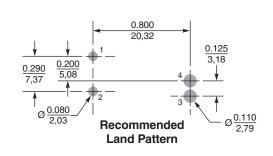
1. When ordering, please specify packaging code:

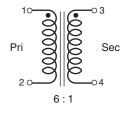
B0392-AL

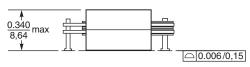
Packaging: D = 13" machine ready reel. EIA-481 embossed plastic tape (200 parts per full reel).

- B = Less than full reel. In tape, but not machine ready. To have a leader and trailer added (\$25 charge), use code letter D instead.
- 2. Inductance measured on an Agilent/HP 4284 between pins 1 and 2 at 250 kHz, 0.1 Vrms, 0 Adc.
- 3. Leakage inductance measured between pins 1 and 2 at 100 kHz, 0.1 Vrms, 0 Adc with secondary pins shorted.
- 4. Storage and ambient operating temperature range: -40°C to $+85^{\circ}\text{C}$.
- 5. Electrical specifications at 25°C.









Weight: 11.1 g

Terminations: Matte-tin over nickel over brass **Tape and reel:** 200/13" reel 44 mm tape width

Coilcraft

Specifications subject to change without notice. Please check our website for latest information.

Document 357-1 Revised 11/07/05



Planar Magnetics for Texas Instruments UCC3580

Output Inductor

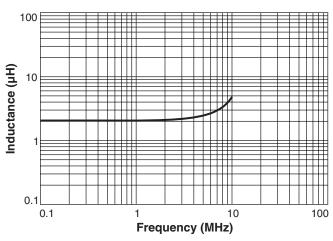
Part number¹	Inductance² @ 0 Adc (μΗ)	I rated Adc	DCR max (mOhms)	Isolation ³ (Vdc)	Isat ⁴ (A)	Irms ⁵ (A)
B0434-AL_	2.0 ±10%	30	Main: 1.9 Aux: 1450.0	1100	38	36

1. When ordering, please specify packaging code:

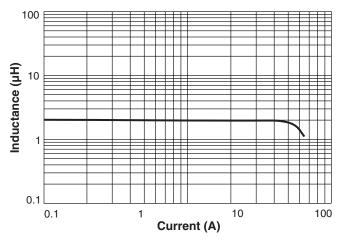
B0434-ALD

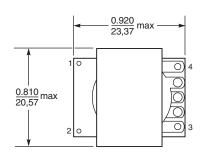
- Packaging: D = 13" machine ready reel. EIA-481 embossed plastic tape (200 parts per full reel).
 - B = Less than full reel. In tape, but not machine ready. To have a leader and trailer added (\$25 charge), use code letter D instead.
- 2. Inductance measured on an Agilent/HP 4284 between pins 3 and 4 at 10 kHz, 0.1 Vrms.
- 3. Isolation measured from pin 1 to pin 3.
- DC current at which inductance drops 10% (typ) from its value without current.
- 5. Average current for a 40°C rise above 25°C ambient.
- 6. Storage and ambient operating temperature range: -40°C to $+85^{\circ}\text{C}.$
- 7. Electrical specifications at 25°C.

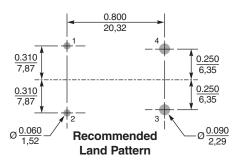
Typical L vs Frequency

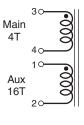



Typical L vs Current











Weight: 11.5 g

Terminations: Matte-tin over nickel over brass **Tape and reel:** 200/13" reel 44 mm tape width



Specifications subject to change without notice. Please check our website for latest information.

Document 357-2 Revised 11/07/05